

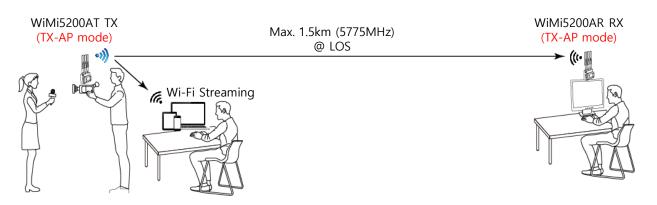
# WiMi5200AT/R Setup-FCC



November, 2019

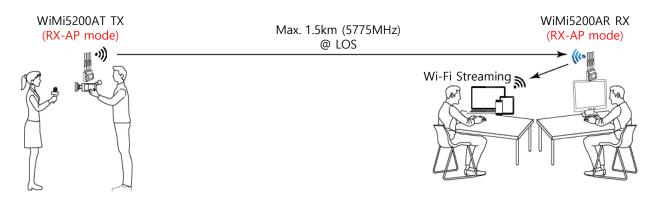
# **WiMi5200A Operation Modes**

## **TX-AP mode:** TX works as an AP (Typical Operation)

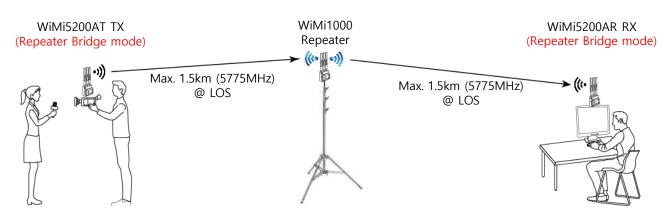


#### RX-AP mode: RX works as an AP

Note: Transmission distance between TX and RX can be reduced when Wi-Fi devices are connected to the RX and streamed from it.

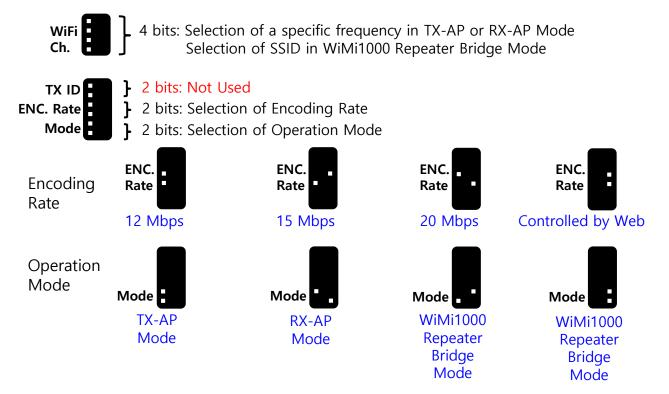


## WiMi1000 Repeater Bridge mode: Both TX & RX work as a Station

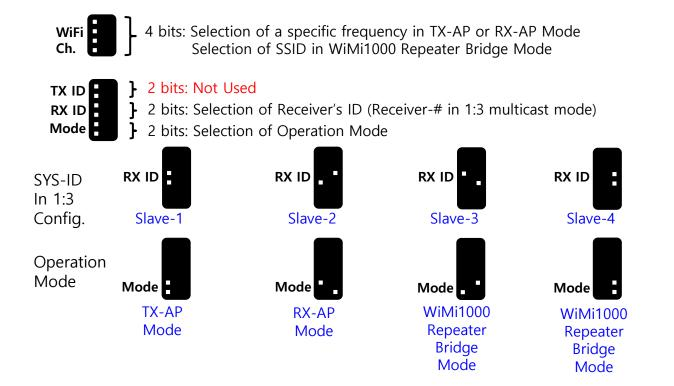


# **DIP Switch Configuration**

#### WiMi5200AT(Transmitter, TX)



#### WiMi5200AR(Receiver, RX)



#### WiMi5200AT/R Wi-Fi Ch. Selection (TX-AP, RX-AP Mode)

SSID: WiMi5000 00 01 02 03 04 05 06 07 08 09 10 11 12 13 14 15

#### SSID Number vs Ch./Frequency Table (TX-AP, RX-AP Mode)

SSID	Ch. No. (Freq.)						
WiMi5000_00	42 (5210)	WiMi5000_04	58 (5290)	WiMi5000_08	122 (5610)	WiMi5000_12	155 (5775)
WiMi5000_01	42 (5210)	WiMi5000_05	106 (5530)	WiMi5000_09	138 (5690)	WiMi5000_13	155 (5775)
WiMi5000_02	42 (5210)	WiMi5000_06	106 (5530)	WiMi5000_10	138 (5690)	WiMi5000_14	155 (5775)
WiMi5000_03	58 (5290)	WiMi5000_07	122 (5610)	WiMi5000_11	138 (5690)	WiMi5000_15	165 (5825)

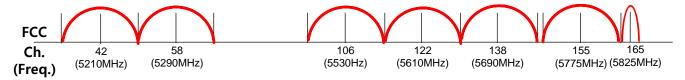
<sup>\*</sup> SSID for **RX-AP** mode will be **WiMi5000R\_XX**.

# WiMi5200AT/R SSID Selection (WiMi1000 Repeater Bridge Mode)

WiFi Ch. Bridge\_00 01 02 03 04 05 06 07 08 09 10 11 12 13 14 15

## SSID Number vs Ch./Frequency Table (WiMi1000 Repeater Bridge Mode)

SSID	Ch. No. (Freq.)						
Bridge_00	42 (5210)	Bridge_04	58 (5290)	Bridge_08	122 (5610)	Bridge_12	155 (5775)
Bridge_01	42 (5210)	Bridge_05	106 (5530)	Bridge_09	138 (5690)	Bridge_13	155 (5775)
Bridge_02	42 (5210)	Bridge_06	106 (5530)	Bridge_10	138 (5690)	Bridge_14	155 (5775)
Bridge_03	58 (5290)	Bridge_07	122 (5610)	Bridge_11	138 (5690)	Bridge_15	165 (5825)



<sup>\*</sup> The above DIP switch setting of 4-bits on both TX and RX must be same each other.

<sup>\*</sup> The above DIP switch setting of 4-bits must be same with the WiMi1000's SSID setting.

<sup>\*</sup> The real operating Wi-Fi frequency will be determined by the WiMi1000's SSID setting.